
Pugmill Recycler

For high calcium fly ash and FGD water recycling

A unique solution for ELG regulations





Pugmill Recycler

Designed specifically for high calcium ash and byproduct material applications, including wet FGD water recycling

Unlike conventional pugmills that use plant process water for their wetting system, the Allen-Sherman-Hoff® pugmill recycler is a robustly designed system that enables wastewater from flue gas desulfurization (FGD) systems to be blended into the ash for processing. This system provides a unique solution for Effluent Limitation Guidelines and Standards (ELGs) for steam electric power plants. It not only minimizes the use of plant process water for ash processing, but also provides a beneficial use for FGD wastewater by conditioning the fly ash for transport and preventing fugitive dusting at the landfill.

Superior Wetting System Design

Optimal mix of water

The wetting system includes externally mounted spray nozzles and a flow regulating valve that supplies a fine mist of water to the pugmill. The water flow rate can be monitored by a digital readout from an inline vortex flow meter, and is controlled by a flow regulating valve. Alarm input safeguards notify operators of inadequate water supply pressure.

Overlapping pin and paddle configuration minimizes dust and ash buildup

Counter-rotating mixing pins and paddles, coated with ultra-high molecular weight (UHMW) polyethylene, provide the proper mix for transport, while reducing the tendency for material buildup on the pins and paddles.

Two isolation curtains for optimum control and containment

An isolation curtain contains fine water droplets and water vapor within the mixing area to prevent wetting and clumping of dry ash in the upstream components such as rotary feeders or knife gate valves. A second isolation curtain compartmentalizes the inlet section from the mixing area to contain fugitive dust in the inlet section.

Experience

More than 200 Allen-Sherman-Hoff pugmills have been installed worldwide.

■ Features

The Allen-Sherman-Hoff pugmill recycler is designed with the following features for optimum performance:

- Robust stainless steel construction
- Precisely controlled and evenly distributed moisture additions
- Efficient mixing and continuous throughput using proven pin and paddle design
- UHMW polyethylene coating on the mixing chamber and paddles and polymer coating material on shafts to reduce deposit formation
- Hinged top lid with inspection door and hinged inlet and outlet doors to improve access
- Externally mounted nozzles and water supply manifolds for improved access and maintenance

Benefits

- Provides an economical way to recycle FGD water in the fly ash which is sent to the landfill for disposal
- Minimizes fugitive dust during operation by using flexible isolation curtains
- Optimal mix to avoid unabsorbed water in transport vehicle
- Overlapping paddle configuration minimizes
- Nozzles specifically target mixing area with fine mist of water
- Easy access for routine maintenance
- Water meter and valve for precise water flow control

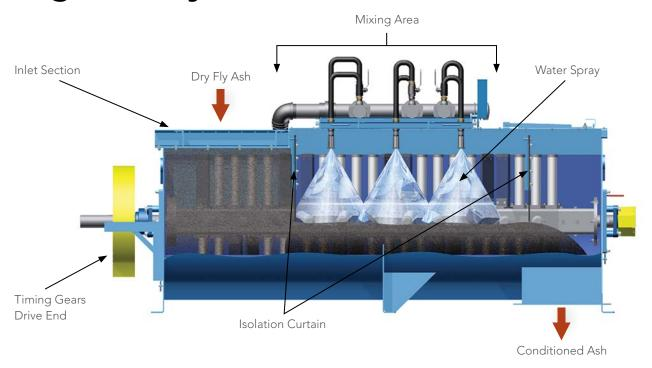


for wear resistance






Pugmill Recycler Cross-section



The key to obtaining the right ash consistency for transport is the Allen-Sherman-Hoff pugmill's wetting system technology.

Options	
Discharge Chute	One section – fixed carbon steel with optional UHMW liner Two sections – upper fixed section of carbon steel (lined with UHMW as option)
PLC-Based Control System	Analog data input from the field instruments (water and/or mass flow meters) Touch screen PLC interface for operator input and control Pendant control station at the truck level
Ash Feed Control	V-orifice knife gate valve or rotary feeder



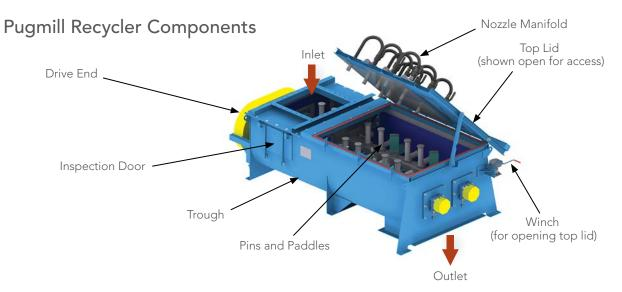
Pugmill under silo



Rotary feeder inlet arrangement



Knife gate valve inlet arrangement



Robustly designed, stainless steel construction for FGD water recycling

Allen-Sherman-Hoff® Pugmill Recycler Specifications			
Model	6600	11000	
Conditioning Capacity	Approx. 150 to 225 t/h	Approx. 250 to 350 t/h	
Drive Size	Typical 50 hp	Typical 75 hp	
Length (inlet to outlet)	7 ft – 6 in. (2286 mm)	8 ft – 6 in. (2591 mm)	
Height (not including 6 in. [152 mm] concrete piers)	4 ft – 4.3125 in. (1329 mm)	5 ft – 8.5625 in. (1741 mm)	
Weight (pugmill w/drive)	8500 lb (3856 kg)	11,450 lb (5194 kg)	
Water Supply	250 gpm (16 l/s) maximum at 60 psig (414 kPa) minimum supply pressure	430 gpm (27 l/s) maximum at 60 psig (414 kPa) minimum supply pressure	
Components	Two shafts coated with a polymer material, UHMW lined trough, UHMW coated pins and paddles with AR steel tips, flexible isolation curtains, externally mounted spray nozzles		
Housing	Stainless steel housing with four hinged doors and safety latches; easy-open top lid, inlet cover, inspection door, and outlet access door		
Controls	PLC-based control system		

Babcock & Wilcox

20 South Van Buren Avenue Barberton, Ohio, U.S.A. 44203 Phone: +1 888.ASH.PARTS

Fax: +1 484.875.1600











The information contained herein is provided for general information purposes only and is not intended nor to be construed as a warranty, an offer, or any representation of contractual or other legal responsibility.

Babcock & Wilcox supplies Diamond Power boiler cleaning and Allen-Sherman-Hoff ash handling equipment and systems.



ENERGY | ENVIRONMENTAL

Established in 1867, Babcock & Wilcox is a global leader in advanced energy and environmental technologies and services for the power and industrial markets, with operations, subsidiaries and joint ventures worldwide.

For more information, or a complete listing of our sales and service offices, send an e-mail to info@babcock.com, or access our website at www.babcock.com.